

Alcatel 4400 Release 6.0 using E1 QSIG to Cisco Unified Communications Manager Express Release 4.0(2)

November 1, 2007 Revision 2

Table of Contents

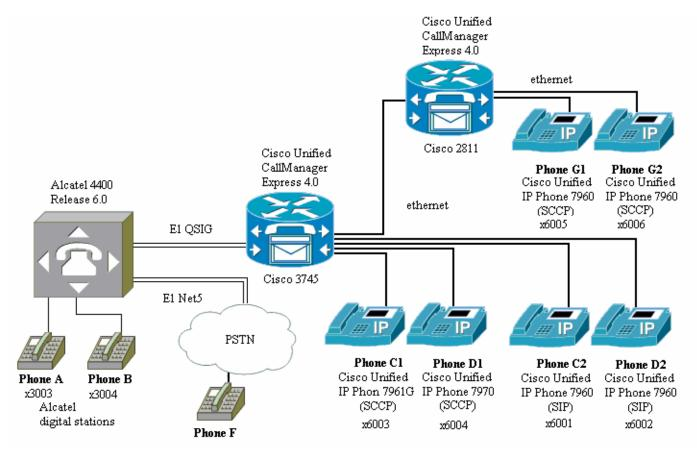
Introduction	2
Network Topology	3
Limitations	4
Hardware Requirements	6
Software Requirements	6
Features	7
Features Supported	
Features Not Supported	8
Configuration	9
Configuring the Alcatel 4400 Release 6.0	9
Configuring the Local Cisco Unified Communications Manager Express 1 (Cisco 3745)	
Configuring the Remote Cisco Unified Communications Manager Express (Cisco 2811)	
Acronyms	
5	

Introduction

- This is an Application Note for connectivity between an Alcatel 4400 Release 6.0 PBX and Cisco Unified Communications Manager Express Release 4.0(2) using a Cisco 3745 voice gateway with QSIG protocol.
- The network topology diagram (Figure 1) shows the test setup for end-to-end interoperability with Cisco Unified Communications Manager Express Release 4.0(2) connected to the PBX via the 3745 E1 QSIG link. The 3745 IOS voice gateway was connected via H.323 to a Cisco 2811 IOS voice gateway. The two gateways were running Cisco Unified Communications Manager Express 4.0(2). Cisco Unified IP phones (models 7960, 7961G, and 7970) were connected to the 2 Cisco Unified Communications Manager Express gateways via SIP and SCCP, as per the figure. A NM-HDV and VWIC-1MFT-E1 were used for the E1 QSIG interface. Calls were made to test basic call, caller ID, transfer, forward, and reroute features.
- This Application Note uses the 3745 voice gateway. However, the use of other Cisco voice gateways is also an option since Cisco Unified Communications Manager Express QSIG implementation does not depend on the physical interface.
- The inclusion of Cisco SIP phones in this application note is for reference only. Cisco Unified Communications Manager Express 4.0(2) supports SIP end-points with limited number of features.

Network Topology

Figure 1. Test Network Topology.





Limitations

Basic Calls

- Overlap dialing is not supported from Cisco Unified Communications Manager Express.
- Connected Name is not supported on calls between PBX and Cisco Unified IP Phone running SIP.
- Alerting Name is not supported on calls between PBX and Cisco Unified IP Phone running SIP.
- If CLIR is configured for outbound calls on Cisco Unified Communications Manager Express 4.0(2), it treats name and number on an incoming call as restricted, even if they are not set as restricted on the PBX.
- Connected Number/Name Restriction are not supported.

Call Transfers

- The Alcatel PBX will not perform a true blind transfer. It can perform a consultation transfer or early attended transfer.
- An early-attended local transfer that originates from a PBX extension to a SIP extension, and is then transferred to another SIP extension (e.g., A calls C2 and C2 transfers to D2), the transferring phone (C2 in example) stays in the call until the final destination (D2 in example) answers.
- An early-attended network/external transfer that originates from a SIP extension to another SIP extension, and is then transferred to a PBX extension (e.g., C2 calls D2 and D2 transfers to A), the transferring phone (D2 in example) stays in the call until the final destination (A in example) answers.
- A blind local transfer originated from a call placed from a PBX station to a SCCP phone on the local Cisco Unified Communications Manager Express, and then transferred to a SIP phone on the same Cisco Unified Communications Manager Express (e.g., A calls C1, and C1 transfers to D2) does not complete. The call drops as soon as the number is dialed.
- A consultation or early-attened transfer originated from a call placed from a phone on the remote Cisco Unified Communications Manager Express to a SIP phone on the local Cisco Unified Communications Manager Express, and then transferred to a PBX phone (e.g., G1 calls C2, and C2 transfers to A) does not complete properly.
- For consultation network/external transfers and early attended network/external transfers, and all consultation local transfers and early attended local transfers that involve a transfer from a SCCP phone to a SIP phone, the original calling name and number are not displayed on the final destination. The remaining local transfers and all blind transfers result in the original calling name and number information displaying properly.
- For many call transfers, the called (connected) name and number are not updated on the original phone after the transfer.

Call Forwards

- The Alcatel PBX will not perform call forward by join. It always performs a reroute in calls where a PBX phone is in the middle.
- For calls from Cisco Unified Communications Manager Express 4.0(2) to a PBX phone that is then forwarded locally to another PBX phone (e.g., Phone C1 calls Phone A, and Phone A forwards to Phone B), the Alcatel PBX sends a reroute proposal, and the Cisco Unified Communications Manager Express responds with a second SETUP message (i.e., a new call). This feature is inherent to the PBX and can not be turned off.
- For local CFNR from a SIP phone to a PBX phone to another PBX phone (e.g., phone C2 calls phone A, and phone A forwards on no response to phone B), the call connects, but has 1-way voice.
- For "trombone" or "hairpin" calls from a PBX phone to a Cisco Unified Communications Manager Express SIP phone to a PBX phone (e.g., phone A calls phone C2, which forwards to phone B), the call completes, but Cisco Unified Communications Manager Express does not perform a reroute, even when reroute is enabled.
- For "trombone" or "hairpin" calls involving overlap dialing from a PBX phone to a Cisco Unified Communications Manager Express (SCCP or SIP) phone to a PBX phone (e.g., phone A calls phone C1/C2 using overlap dialing, and C1/C2 forwards to phone B), the call completes, but there is no reroute. If the Cisco Unified Communications Manager Express phone is a SIP phone, there is no reroute proposal. If the Cisco Unified Communications Manager Express phone is a SCCP phone, there is a reroute proposal, but the PBX ignores it. It is believed that this is because overlap dialing on the Alcatel PBX is accomplished by a direct trunk select (as opposed to



ARS), and this causes the PBX to ignore the reroute proposal because the first trunk is "nailed up". This is believed to be an inherent limitation of the Alcatel PBX.

- Forwarded calls originated from a PBX extension to a remote Cisco Unified Communications Manager Express SCCP extension, and forwarded to a local Cisco Unified Communications Manager Express extension (e.g., A calls G1, and G1 forwards to C1), Cisco Unified Communications Manager Express performs a QSIG reroute, even though a QSIG reroute is not in order (i.e., there is no QSIG "hairpin" or "trombone").
- For many call forwards, the forwarding called name and number are not displayed on the final destination.
- For many call forwards, the called (connected) name and number are not updated on the original phone. In some instances, the correct connected number is sent by the PBX and replaced by Cisco Unified Communications Manager Express with the forwarding number.

MWI

- Cisco Unified Communications Manager Express 4.0(2) supports Cisco Unity integration with QSIG. However, in this instance, no testing was performed with Cisco Unified Communications Manager Express 4.0(2) as the message center PINX.
- There was no PBX voice mail system present at the time of testing. Therefore, no testing was performed with the PBX as the message center PINX.

System Components

Hardware Requirements

- Cisco 3745 IOS voice gateway
- NM-HDV
- VWIC-2MFT-E1
- Cisco 2811 IOS voice gateway
- (4) Cisco Unified IP phone 7960s
- (1) Cisco Unified IP phone 7961G
- (1) Cisco Unified IP phone 7970
- (1) Alcatel 4400 PBX
 - (2) Alcatel 4035 Advanced Reflexes digital phones
 - (2) PRA2 trunk cards

Software Requirements

- Cisco Unified Communications Manager Express Release 4.0(2)
- Cisco IOS Software, 3700 Software (C3745-IPVOICE-M), Version 12.4(11)T
- Cisco IOS Software, 2800 Software (C2800NM-IPVOICE-M), Version 12.4(11)T
- Alcatel 4400 software release 6.0

G1, G2 - 7960 - SCCP

- Cisco7960 IP phone version 7.2(T0.23)
- Cisco 7960 IP phone app load P0030702T023
- Cisco 7960 IP phone boot load PC0303010200

C2, D2 – 7960 - SIP

- Cisco7960 DSP load ID PS03AT46
- Cisco 7960 IP phone app load P0S3-07-5-00
- Cisco 7960 IP phone boot load PC030301

C1 - 7961G - SCCP

- Cisco7961G IP phone load file: SCCP41.8-0-4SR2S
- Cisco 7961G IP phone app load ID: jar41sccp.8-0-3-32.sbn
- Cisco 7961G IP phone boot load ID: 7961G_64-020704128Amd64meg.bin

D1 - 7970 - SCCP

- Cisco7970 IP phone load file: SCCP70.8-0-4SR2S
- Cisco 7970 IP phone app load ID: jar70sccp.8-0-3-32.sbn
- Cisco 7970 IP phone boot load ID: 7970_64060118.bin

Features

Features Supported

- Basic Call, ENBLOC dialing
- Basic Call, Overlap dialing from PBX to Cisco Unified Communications Manager Express
- CLIP-Calling Line (Number) Identification Presentation on Basic and Forwarded Calls
- CNIP-Calling Line (Name) Identification Presentation on Basic Calls and Forwarded Calls
- CLIP-Calling Line (Number) Identification Presentation on Transferred Calls (See Limitations Section)
- CNIP-Calling Line (Name) Identification Presentation on Transferred Calls (See Limitations Section)
- CLIR-Calling Line (Number) Identification Restriction (See Limitations Section)
- CNIR-Calling Line (Name) Identification Restriction (See Limitations Section)
- COLP-Connected Line (Number) Identification Presentation on Basic Calls (See Limitations section.)
- CONP-Connected Line (Name) Identification Presentation on Basic Calls (See Limitations section.)
- Alerting Name (See Limitations section.)
- Tandem PSTN call
- Consultation Transfer Local (See Limitations Section)
- Consultation Transfer Network/External (See Limitations Section)
- Early Attended Transfer Local (See Limitations Section)
- Early Attended Transfer Network/External (See Limitations Section)
- Blind Transfer Local (See Limitations Section)
- Blind Transfer Network/External (See Limitations Section)
- Call Forward Unconditional by Join Local (See Limitations Section)
- Call Forward Unconditional by Join Network/External (See Limitations Section)
- Call Forward Busy by Join Local (See Limitations Section)
- Call Forward Busy by Join Network/External (See Limitations Section)
- Call Forward No Reply by Join Local (See Limitations Section)
- Call Forward No Reply by Join Network/External (See Limitations Section)
- Call Forward Unconditional by Reroute Network/External (See Limitations Section)
- Call Forward Busy by Reroute Network/External (See Limitations Section)
- Call Forward No Reply by Reroute Network/External (See Limitations Section)

Features Not Supported

- Overlap dialing from Cisco Unified Communications Manager Express
- COLR- Connected Line (Number) Identification Restriction
- CONR- Connected Line (Name) Identification Restriction
- Blind Transfers initiated from PBX
- COLP-Connected Line (Number) Identification Presentation on Transferred Calls
- CONP-Connected Line (Name) Identification Presentation on Transferred Calls
- COLP-Connected Line (Number) Identification Presentation on Forwarded Calls
- CONP-Connected Line (Name) Identification Presentation on Forwarded Calls
- Call Completion to Busy Subscriber (Call Back when Free)
- Call Completion on No Reply (Call Back Next Used)
- Path Replacement for Call Transfer by Join
- Path Replacement for Trombone Connection
- Path Replacement for Call Diversion by Forward Switch

Configuration

Configuring the Alcatel 4400 Release 6.0

System Software

Figure 2. PBX system software – 1 of 1.

Configuration: nextiraone			c _k
etworks PCX	Configuration		
😰 nextiraone 🔹			
🗢 🕼 Sheli 👁 🕼 Media Gateway			
👁 🍘 PWT/DECT System	Node Number (reserved)	101	
🗣 🏈 System	Software Version	R6.0	
🦞 🍘 Translator 🖗 🕒 1	Version name	f1.602	
🕈 🖵 🖌 Prefix Plan	CPU Id	e931	
— 💾 ## External Features	Patch No.	3	
- 💾 #0 External Features	Notes		
— ☐ #1 Local Features — ☐ #2 Set features Personal Directory Use	Object Identity		
 — — —	Node Number (reserved)	101	
— 🛄 #40 Set features Forward cancellation	Ethernet Notes		
 ^{CI} #41 Set features Forward cancel.by destinat. ^{CI} #5 Set features Cancel Remote forward 	Netmask		
#6 General Features			
— 📑 #7 General Features			
— 💾 #80 External Features	Name	nextiraone	
 	IP Address	172.20.9.251	
#82 Set leatures Cancer Overnito associate	Twin CPU		
- 🛅 #86 External Features	Name		
🗕 💾 #96 Local Features	IP Address		
- 🎦 #97 Local Features - 🗂 #98 Local Features	Main CPU		
- C #99 Local Features	Name		
— 🛅 *#1 Local Features	IP Address		
☐ *#2 External Features	Standby CPU		
 — ¹¹ *#3 External Features ¹¹ **900 Professional TG With Overlapping 0 	Name		
- C **901 Professional TG With Overlapping 1	IP Address		
— 🛅 **903 Professional TG With Overlapping 3			
- C **904 Professional TG With Overlapping 4	SL Notes []		
 ¹ **905 Professional TG With Overlapping 5 ¹ **906 Professional TG With Overlapping 6 ¹ 	SL Notes		
— 1 **907 Professional TG With Overlapping 6	Link Name		
- 🛅 **908 Professional TG With Overlapping 8	Protocol		
— C **909 Professional TG With Overlapping 9	All Action		
— C **910 Professional TG With Overlapping 10 — C **911 Professional TG With Overlapping 11			
*1 External Features	4 & & & & * *	- 👷 🗶 🚀	

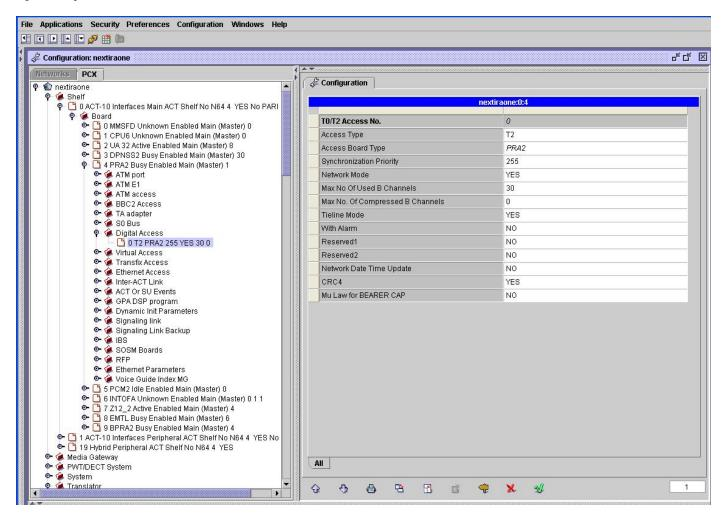
Circuit Board

Figure 3. Circuit board configuration – 1 of 1.

Configuration: nextiraone	5		ď
tworks PCX			200000000000
nextiraone			
P 🏈 Shelf P 🎦 0 ACT-10 Interfaces Main ACT Shelf No N64 4 YES No PA		nextiraone:0	
P & Board		4	
💁 🛄 0 MMSFD Unknown Enabled Main (Master) 0	Board Address		
🗢 🛄 1 CPU6 Unknown Enabled Main (Master) 0	Interface Type	PRA2	
2 UA 32 Active Enabled Main (Master) 8 3 J DPNSS2 Busy Enabled Main (Master) 30	Usage State	Busy	
P 4 PRA2 Busy Enabled Main (Master) 1	Operational State	Enabled	
💁 🍘 ATM port	Main/Standby State	Main (Master)	
🖭 🏟 ATM E1	Number Of Sets Connected	1	
🗣 🍘 ATM access 👁 🍘 BBC2 Access	Country Protocol Type	Default	
🗢 🍘 TA adapter	Incidents Teleservice	YES	
👁 🏈 SO Bus	ISDN Board Laver 2 Parameters		
🖭 🚱 🖉 Digital Access		100	
👁 🏈 Virtual Access 👁 🍘 Transfix Access	Retransmission Timer		
• Contrainsit Access	TEI Identity Check Timer	100	
👁 🍓 Inter-ACT Link	Polling Timer	1000	
💁 🐲 ACT Or SU Events	No. Of Retransmissions	3	
👁 🏈 GPA DSP program 👁 🍘 Dynamic Init Parameters	Max Frame Size (Bytes)	260	
 Gynamic Init Parameters Signaling link 	Passive board	NO	
🖭 🍻 Signaling Link Backup	SS7 signaling	NO	
📴 🍻 IBS	T2 ISDN Board Layer 2 Parameters		
👁 🍘 SOSM Boards 👁 🍘 RFP	Window Size In Frames SAPI S T2	7	
• • • Ethernet Parameters		7	
🗢 🏈 Voice Guide Index MG	Window Size In Frames SAPI P T2		
💁 💾 5 PCM2 Idle Enabled Main (Master) 0	Virtual board	NO	
🗣 🖺 6 INTOFA Unknown Enabled Main (Master) 0 1 1			
7 Z12_2 Active Enabled Main (Master) 4 8 EMTL Busy Enabled Main (Master) 6			
• 3 9 BPRA2 Busy Enabled Main (Master) 4			
🗣 🛅 1 ACT-10 Interfaces Peripheral ACT Shelf No N64 4 YES I	lo la		
💁 🕒 19 Hybrid Peripheral ACT Shelf No N64 4 YES			
👁 🍘 Media Gateway			
👁 🍘 PWT/DECT System 👁 🍘 System	All Action		
P 💰 Translator			

Digital Access

Figure 4. Digital Access - 1 of 1.





"ISO Function" System Parameter

Figure 5. ISO function system parameter configuration – 1 of 3.

Configuration: nextiraone	Search Users	- Po Co In nextiraone - C
P ŵ nextiraone ► 🏟 Shelf	Users Where Directory N	
👁 🏟 Media Gateway		
💁 🍻 PWT/DECT System 🍳 🏈 System		
	Configuration	
🖗 🏈 Wher System Param.		
P 💾 1 Yes Yes Yes No 1		nextiraone:1
💁 🏈 Compression P 👁 🍘 Network Param	Instance (reserved)	1
👁 🏈 External Signali	Trunk seizure via attendant	
💁 🏈 DISA Parameter	No detect of On-hook tone	
ତ∽ 🏈 Local Features ⊙− 🏈 Attendant Paran	TrkGrp in ticket for trans.call	<u> </u>
🗢 🏈 Voice Mail Parai	VPN service	
🖭 🍻 🏟 Accounting Para	ISVPN Node No.	1
👁 🏈 System Parame 👁 🏈 Spec. Custome	No. Digits displayed on sets	16
🗢 🏈 MLA Parameter	Melody Ringing Type	1
🔍 👁 🍻 Signaling String	Int.Call Ringing Cadence No.	
🗢 🍻 SIO Parameters 🗢 🍻 Timers		
er 🏈 Tones	Ext.Call Ringing Cadence No.	
🔍 🐓 🏈 Voice Guides	Executive Type Ringing Cadence No.	
ତ୍ୟ 🕼 Incoming Greeting Guid ତ୍ୟ 🕼 Alarm Set	Priority Call Cadence No.	1
Section 3 and	ISO Function	
👁 👰 V24 Port	Reserve B Channel	
💽 🏈 UA Set - Audio Parame	No control: Business Account Code	
👁 🏈 PWT/DECT Audio Para	Business Pref.With Business No.	
👁 🍓 Tone detector Paramet	Business prefix with code	
💁 🏈 Migration Interfaces Co	Follow-Me on Remote forwarding	Π
💁 🍻 Free Adresses 👁 🍻 Free Numbers Ranges		

Figure 6. ISO function system parameter configuration – 2 of 3.

Configuration: nextiraone				- d ^e (
Networks PCX	Search Users	▼	🕆 🛅 🛛 In nextiraone 🔻	2
P 🏠 nextiraone 📃 🔺 🔍	Users Where	Directory Number	▼ Equal	-
🗢 🍘 Media Gateway	VIIIEIE	Directory Number	Lyuai	
👁 🏟 PWT/DECT System				
🕈 🏈 System	Configuration			
🌳 💾 1 USA 1 1 No <english,gel 🍳 🏈 Other System Param.</english,gel 				
P 💾 1 Yes Yes Yes No 1		nextiraone:	1	
😇 🏈 Compression P				
🔍 🐼 Network Param	Instance (reserved)	1		
💁 🏈 External Signali	Follow-Me on Remote forwar	-		
🖭 🍻 DISA Parametei 🔍 🏈 Local Features	BC HLC Fax	1		
🗢 🎑 Attendant Paran	VG Recording Gain from a U/	A set 3		
👁 🍻 Voice Mail Para	Calling ID length	7		
💁 🐲 Accounting Para	No. Of Secret Code Errors	0		
💁 🏈 System Parame	Transfer All Business Call Ty	rpes 🔽		
🖭 🏈 Spec. Custome	Attendt Stay PCX on cancel co	******		
🗢 🎑 Signaling String				
👁 🟈 SIO Parameters	Compatibility GF			
💽 👰 Timers	Alphanum.Char.Entry - mode			
💁 🍻 Tones 👁 🍻 Voice Guides	Spain version 2			
 Voice Guides Incoming Greeting Guides 	QSIG1 (reserved)	0		
🖭 🧔 Alarm Set	QSIG2 (reserved)	0		
👁 🝻 Remote V24 Box	Stop Tie Line Supervision			
🗢 🏈 V24 Port	Tie Line Germany	0		
💁 🏈 UA Set - Audio Parame 💁 🍘 PWT/DECT Audio Para				
🗢 🎑 Z Board Audio Paramet	Entity For Virtual Set			
👁 及 Tone detector Paramet	No. Of Business Code Errors			
👁 🟈 Migration Interfaces Co	Period for Disabled Code	0		
💁 🏈 Free Adresses	All			
🔍 🎯 🌾 Free Numbers Ranges 🔍 🎯 🖗 Free Directory Number				

Figure 7. ISO function system parameter configuration – 3 of 3.

Configuration: nextiraone	Search Users		🔻 🕞 🕃 In	nextiraone 🔻
nextiraone	Jearch Users			
🗣 🏈 Shelf	Users	Where Directory Num	nber 🔻 Equal	▼
 Media Gateway WT/DECT System 				
♀ 🏈 System	▲ ▼	••••••••••••••••••		
💡 💾 1 USA 1 1 No <english,gei< td=""><td>Configuration</td><td></td><td></td><td></td></english,gei<>	Configuration			
🕈 🏈 Other System Param.			nextiraone:1	
🍳 💾 1 Yes Yes Yes No 1 🔍 🏈 🏈 Compression P			nexulatile. I	
🗢 🎑 Network Param	Instance (reserved	1)	1	
👁 🏈 External Signali	Stop Tie Line Supe	rvision		
💁 🐓 DISA Parametei	Tie Line Germany		0	
🖭 🍻 🍊 Local Features	Entity For Virtual Se	t	0	
🗢 🔽 Attendant Paran	No. Of Business C	ode Errors	0	
👁 🏈 Accounting Para	Period for Disabled	l Code	0	
💁 🐲 System Parame	Poor ARS Reroutin	a memo Period	20	
💁 🏈 Spec. Custome	Poor ARS Route In	-	180	
🖭 🏈 MLA Parameter: 🖉 🏈 Signaling String				
🗢 🏈 SIO Parameters	Charging by No. Te			
🗢 🏈 Timers	Remote Numeric G	ain For 4630		
👁 🏈 Tones	Business code in r	edial key		
💁 🏈 Voice Guides 👁 🏈 Incoming Greeting Guid	Cn on Progress me	essage		
🗢 🍘 Alarm Set	Deferred transm- S	wiss work-around		
💁 🍻 Remote V24 Box	Send NDS NDI			
🗢 🏈 V24 Port	Calls Distributed to	Att.In Order		
💁 🏈 UA Set - Audio Parame 👁 🍘 PWT/DECT Audio Para	No. int. messages		16	
🗢 🏈 Z Board Audio Paramet				
👁 🍘 Tone detector Paramet		NS Read before ACK		
💽 👰 Migration Interfaces Co	SNCM		0	
💁 🏈 Free Adresses 👁 🏈 Free Numbers Ranges	All			
🗢 🌾 Free Numbers Ranges			50 K 2005	

File Applications Security Preferences Configuration Windows Help

PRI ABC_F Trunk Group

Figure 8. PRI ABC_F Trunk configuration – 1 of 5.

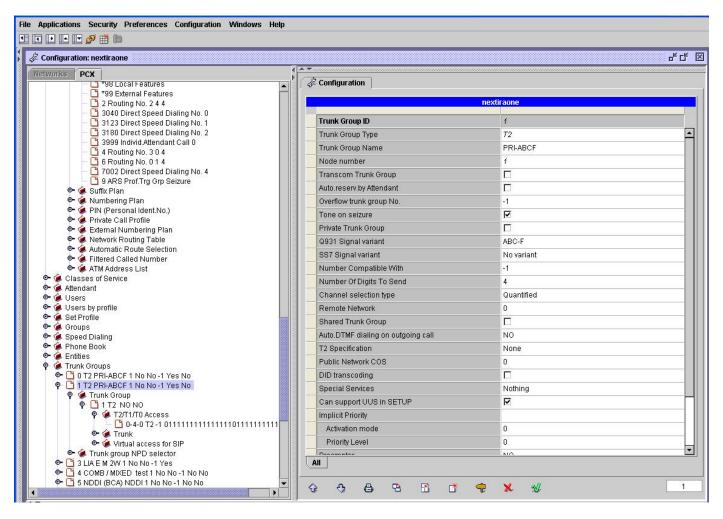


Figure 9. PRI ABC_F Trunk configuration – 2 of 5.

Configuration: nextiraone		
		-
*98 Local Features	Configuration	
— 🎦 *99 External Features		
 2 Routing No. 2 4 4 3040 Direct Speed Dialing No. 0 		nextiraone
- 3123 Direct Speed Dialing No. 1	Trunk Group ID	1
— 🛅 3180 Direct Speed Dialing No. 2	//www.reserv.sy/sucridam	
— <u></u> 3999 Individ.Attendant Call 0	Overflow trunk group No.	-1
 ⁽¹⁾ ⁽¹⁾	Tone on seizure	
7002 Direct Speed Dialing No. 4	Private Trunk Group	
- C 9 ARS Prof. Trg Grp Seizure	Q931 Signal variant	ABC-F
👁 🏟 Suffix Plan	SS7 Signal variant	No variant
💁 🎯 Numbering Plan	Number Compatible With	-1
 Image: Image: Im	Number Of Digits To Send	4
👁 🍻 External Numbering Plan		
👁 🏟 Network Routing Table	Channel selection type	Quantified
💁 👰 Automatic Route Selection	Remote Network	0
Interest Called Number Interest Called Number Interest Called Number Interest Called Number	Shared Trunk Group	
 Classes of Service 	Auto.DTMF dialing on outgoing call	NO
👁 💰 Attendant	T2 Specification	None
👁 🍘 Users	Public Network COS	0
🍄 🏈 Users by profile	DID transcoding	
👁 🍻 Set Profile 👁 🍘 Groups	Special Services	Nothing
🗢 🍘 Speed Dialing		
🗣 🏟 Phone Book	Can support UUS in SETUP	<u> </u>
🕐 🏈 Entities	Implicit Priority	
P 🏈 Trunk Groups • 🖺 0 T2 PRI-ABCF 1 No No -1 Yes No	Activation mode	0
P 1 1 T2 PRI-ABCF 1 No No -1 Yes No	Priority Level	0
P 🕼 Trunk Group	Preempter	NO
ዋ 🛄 1 T2 NO NO	Incoming calls Restriction COS	10
🖗 🍻 T2/T1/T0 Access		10
🗕 🕒 🕒 0-4-0 T2 -1 01111111111111111111111111111111111		
 Frunk Virtual access for SIP 	Callee number mpt1343	NO
🖭 🍘 Trunk group NPD selector	Overlap dialing	YES
👁 🖺 3 LIA E M 2W 1 No No -1 Yes	All	
G 4 COMB / MIXED test 1 No No -1 No No S NDDI (BCA) NDDI 1 No No -1 No No S NDDI (BCA) NDDI 1 No No -1 No No S NDDI (BCA) NDDI 1 No No -1 No No S NDDI (BCA) NDDI 1 No No -1 No No S NDDI (BCA) NDDI 1 No No -1 No No S NDDI (BCA) NDDI 1 NO NO -1 NO NO S NDDI (BCA) NDDI 1 NO NO -1 NO NO S NDDI (BCA) NDDI 1 NO NO -1 NO NO S NDDI (BCA) NDDI 1 NO NO -1 NO NO S NDDI (BCA) NDDI 1 NO NO -1 NO NO S NDDI (BCA) NDDI 1 NO NO -1 NO NO S NDDI (BCA) NDDI 1 NO NO -1 NO NO S NDDI (BCA) NDDI 1 NO S NDDI 1 NO S NDDI (BCA) NDDI 1 NO S ND S NDDI 1 NO S ND		

Figure 10. PRI ABC_F Trunk configuration – 3 of 5.

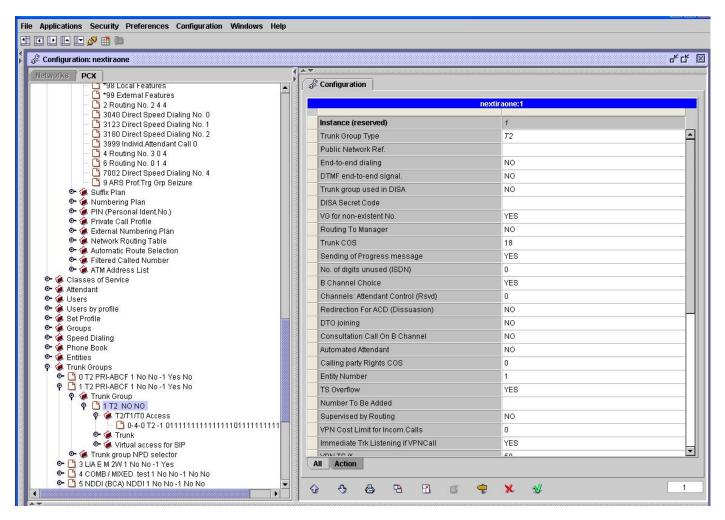


Figure 11. PRI ABC_F Trunk configuration – 4 of 5.

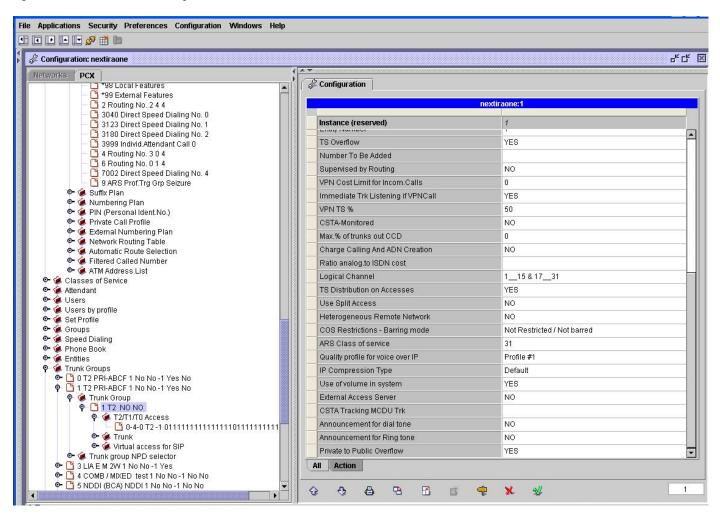
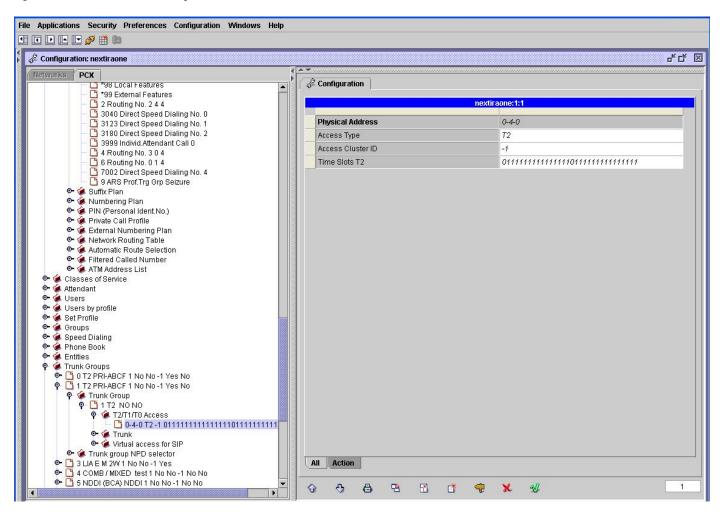


Figure 12. PRI ABC_F Trunk configuration – 5 of 5.



Routing Prefixes

Figure 13. Routing prefix configuration – 1 of 2 (ENBLOC dialing).

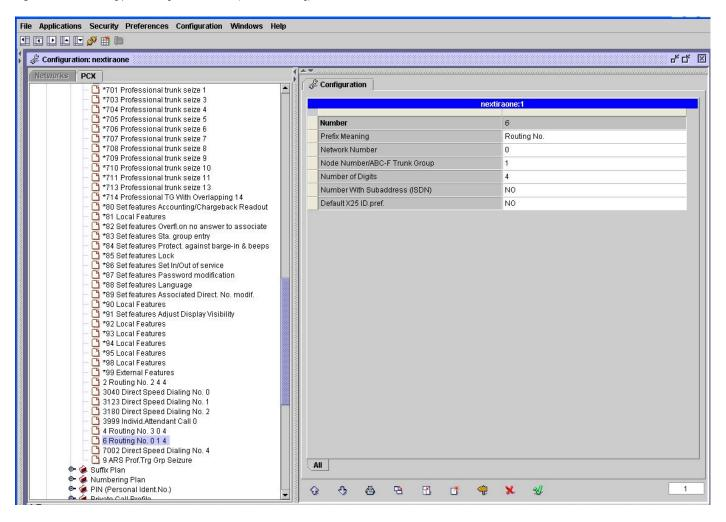
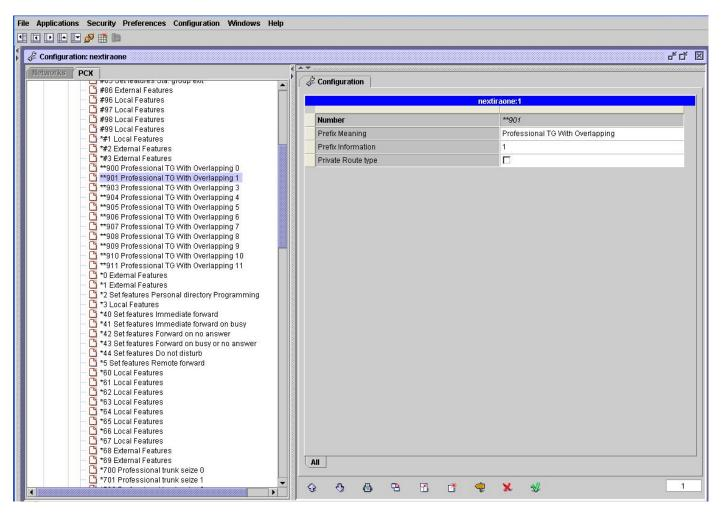


Figure 14. Routing prefix configuration – 2 of 2 (overlap dialing).



Digital Station

Figure 15. Digital station configuration – 1 of 6.

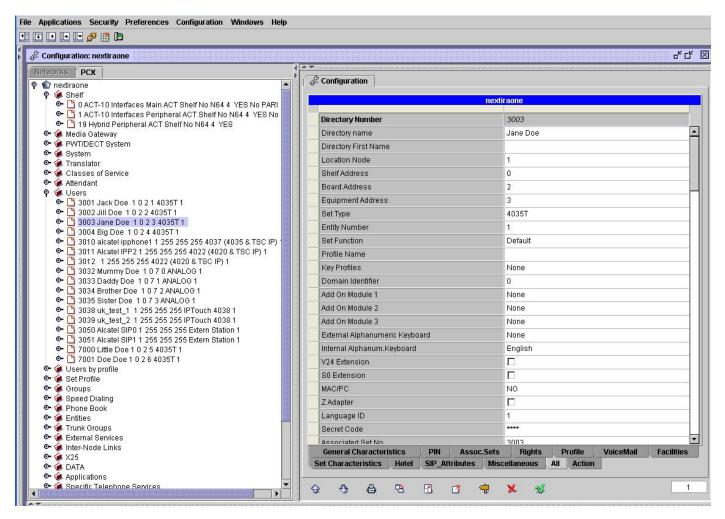


Figure 16. Digital station configuration – 2 of 6.

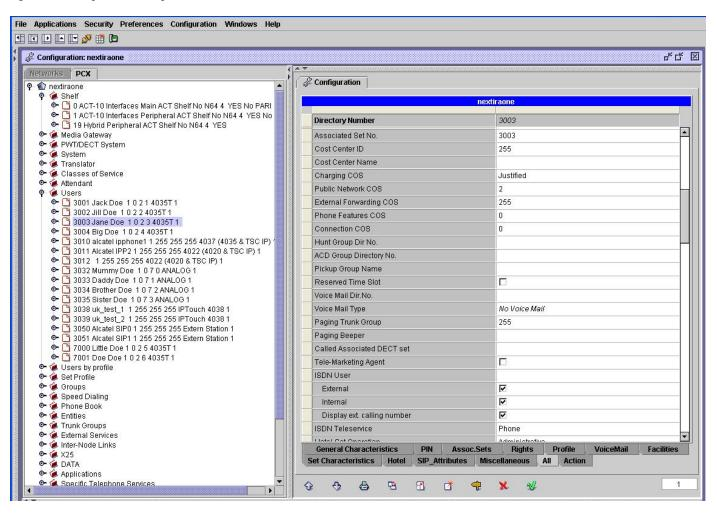


Figure 17. Digital station configuration – 3 of 6.

Configuration: nextiraone	_	Р _к
tworks PCX		*****
nextiraone	Configuration	
🖗 🏈 Shelf 👁 🛅 0 ACT-10 Interfaces Main ACT Shelf No N64 4 YES No PAF		nextiraone
O ACT-10 Interfaces Peripheral ACT Shell No No4 4 YES NO PAR O O O NO4 4 YES NO PAR O N		
👁 🛅 19 Hybrid Peripheral ACT Shelf No N64 4 YES	Directory Number	3003
👁 🏟 Media Gateway	Hotel-Set Operation	Administrative
🗣 🏈 PWT/DECT System	Use Type Of Dir. No.	Normal
👁 🍘 System 👁 🍘 Translator	Number Of Set Users	
 Classes of Service 	Dial by name and text msg.	NO
🗣 🍘 Attendant		
🖗 🍘 Users	Multi-line station	NO
💁 🛄 3001 Jack Doe 1 0 2 1 4035T 1	Multi-Line Properties	
	Automatic Incoming Seizure	
 Image: Contract of the state o	Automatic Outgoing Seizure	
 Good big Doe 1024400011 3010 alcatel ipphone1 1 255 255 255 4037 (4035 & TSC IF 	Selective Filtering	
👁 🛅 3011 Alcatel IPP2 1 255 255 255 4022 (4020 & TSC IP) 1	Overflow on no answer	
💁 🛄 3012 1 255 255 255 4022 (4020 & TSC IP) 1	Overflow on busy	
 T 3033 Daddy Doe 1 0 7 1 ANALOG 1 T 3034 Brother Doe 1 0 7 2 ANALOG 1 	Supervision at off-hook	
• 1 3034 bioliner Doe 1 0 7 3 ANALOG 1	Automatic Outgoing Seizure for MLA	
💁 🛅 3038 uk_test_1 1 255 255 255 IPTouch 4038 1	Dialed number masked	NO
💁 🛄 3039 uk_test_2 1 255 255 255 IPTouch 4038 1	Access Code to UUS messages	NO
🗣 🖺 3050 Alcatel SIP0 1 255 255 255 Extern Station 1	Routing Table	0
 Table 1 255 255 255 255 Extern Station 1 Table 2 5 4035T 1 	Associated Videophone	
• 1 7000 Diale Doe 1 0 2 3 40331 1		
🗣 🍘 Users by profile	VIP (Very Important Pers.)	
👁 🍻 Set Profile	Assistant Directory Number	3003
🗣 🏈 Groups	Calls Priority	0
👁 🏈 Speed Dialing 👁 🍘 Phone Book	PCBT Associated	NO
e de Entities	Urgent Call	NO
🗣 🍘 Trunk Groups	PIN (Personal Ident.No.)	
💁 🍘 External Services	PIN No	
🍄 🏈 Inter-Node Links	General Characteristics PIN	Assoc.Sets Rights Profile VoiceMail Facilitie
		ibutes Miscellaneous All Action
👁 🍘 DATA 👁 🍘 Applications		

Figure 18.Digital station configuration – 4 of 6.

Configuration: nextiraone			с ^к
tworks PCX	4	Configuration	
😰 nextiraone 🕈 🎑 Shelf			
Shell Shell 0 ACT-10 Interfaces Main ACT Shelf No N64 4 YES No P	ARI		nextiraone
🗣 🛅 1 ACT-10 Interfaces Peripheral ACT Shelf No N64 4 YES		Disa dan Mundan	0000
👁 🎦 19 Hybrid Peripheral ACT Shelf No N64 4 YES		Directory Number	3003
💁 🏈 Media Gateway		PIN No.	
♥ Ø PWT/DECT System		PIN With Secret Code	
👁 🍘 System 👁 🍘 Translator		Type of control	By COS
• Glasses of Service		PIN group number	1
👁 🙆 Attendant			
🖗 🍘 Users		Can be Called/Dialed By Name	YES
		Phone book Name (Dial by name)	Jane Doe
 		Phone book First Name	
• 1 3004 Big Doe 1 0 2 4 4035T 1		Displayed Name	Jane Doe
👁 🛅 3010 alcatel ipphone1 1 255 255 255 4037 (4035 & TSC	IP)	Remote UA	
🗢 🕒 3011 Alcatel IPP2 1 255 255 255 4022 (4020 & TSC IP) 1		Errors on Secret Code Counter	<u> </u>
🍄 🛄 3012 1 255 255 255 4022 (4020 & TSC IP) 1			NO
 T 3032 Mummy Doe 1 0 7 0 ANALOG 1 T 3033 Daddy Doe 1 0 7 1 ANALOG 1 		ACD station	
• 1 3033 Datuy Dee 1 0 7 1 ANALOG 1		NS Right (Notification server)	NO
👁 🛅 3035 Sister Doe 1 0 7 3 ANALOG 1		Incidents Teleservice	NO
👁 🎦 3038 uk_test_1 1 255 255 255 IPTouch 4038 1		CSTA routing	
🗣 🛄 3039 uk_test_2 1 255 255 255 IPTouch 4038 1		Voice Guide listening Class	7
		Caller COS	4
• 1 7000 Little Doe 1 0 2 5 4035T 1		VSI Transparency	
☞ 🛅 7001 Doe Doe 1 0 2 6 4035T 1			
👁 🍘 Users by profile		Type of Keyboard	Default keyboard
💁 🍘 Set Profile		Errors on Business Code Counter	0
🗣 🏈 Groups		STAP	Off-hook
👁 🏈 Speed Dialing 👁 🍘 Phone Book		Tandem	
India Book India Book India Book India Book		Tandem Directory Number	
🗣 🎑 Trunk Groups			
🛯 🍓 External Services		Main set in the tandem	
🗢 🏟 Inter-Node Links		The second se	c.Sets Rights Profile VoiceMail Facilitie
₽ 🏈 X25	4444	Set Characteristics Hotel SIP Attributes	
👁 🍘 DATA 👁 🍘 Applications			

Figure 19. Digital station configuration – 5 of 6.

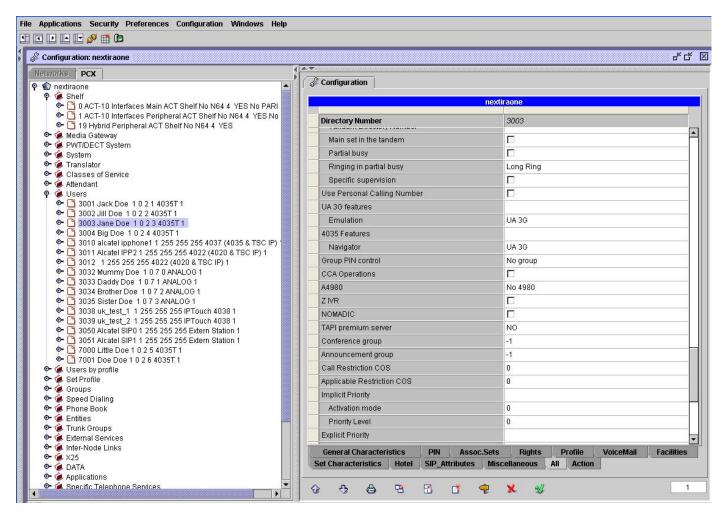


Figure 20. Digital station configuration – 6 of 6.

] 🕑 🔄 💋 🎁 ն		
Configuration: nextiraone	-	ď
etworks PCX	Configuration	
😰 nextiraone		
Shelf In the second		nextiraone
I ACT-10 Interfaces Main ACT Shell No N64 4 YES No FALL		
👁 🛅 19 Hybrid Peripheral ACT Shelf No N64 4 YES	Directory Number	3003
👁 🍘 Media Gateway		
🗣 🏈 PWT/DECT System	TAPI premium server	NO
🕐 🏈 System	Conference group	-1
 ♥ Granslator ♥ Granslator 	Announcement group	-1
 ✓ ✓ ✓ Classes of Service ✓ ✓ ▲ Attendant 	Call Restriction COS	0
P & Users	Applicable Restriction COS	0
💁 🛅 3001 Jack Doe 1 0 2 1 4035T 1		
💁 🛅 3002 Jill Doe 1 0 2 2 4035T 1		
🗢 💾 3003 Jane Doe 1 0 2 3 4035T 1	Activation mode	0
 ⁶ ¹ 3004 Big Doe 1 0 2 4 4035T 1 ⁶ ¹ 3010 alcatel ipphone1 1 255 255 255 4037 (4035 & TSC II 	Priority Level	0
 General Solution and a catel in priorite in 1 255 255 255 4037 (4035 & 15C in 1255 255 4022 (4020 & TSC IP) 1 General Solution and a catel in priorite in 1 255 255 4022 (4020 & TSC IP) 1 	Explicit Priority	
• 3012 1 255 255 4022 (4020 & TSC IP) 1	Activation mode	0
🗣 🛅 3032 Mummy Doe 1 0 7 0 ANALOG 1	Priority Level	0
👁 🛄 3033 Daddy Doe 1 0 7 1 ANALOG 1		
🕐 🛄 3034 Brother Doe 1 0 7 2 ANALOG 1	Pre-emptable Primary Inc. Line	NO
3035 Sister Doe 1 0 7 3 ANALOG 1	Pre-emptable Secondary Inc. Line	NO
 	Priority Presentation	NO
• 1 3050 Alcatel SIP0 1 255 255 255 Extern Station 1	Ith Service type	Not Valid
👁 🛅 3051 Alcatel SIP1 1 255 255 255 Extern Station 1	CUG List Number	-1
👁 🛅 7000 Little Doe 1 0 2 5 4035T 1		
💁 🛅 7001 Doe Doe 1 0 2 6 4035T 1	Preferential CUG	-1
• Set Description	CUG Outgoing Access	
🗢 🍻 Set Profile 👁 🎕 Groups	CUG Incoming Access	
• 🕼 Speed Dialing	Automatic reconfiguration	CTQ Forbidden - Connection TO
• A Phone Book	URL UserName	
👁 🍻 Entities		
👁 🍘 Trunk Groups	URL Domain	
💁 🍘 External Services	Advanced configuration	
👁 🏈 Inter-Node Links	General Characteristics PIN Assoc.	Sets Rights Profile VoiceMail Facilitie
💁 🍻 X25	Set Characteristics Hotel SIP Attributes	Miscellaneous All Action
 ♥ Ø DATA ♥ Ø Applications 	Set endi deteristics Troter SiP_Attributes	Autocoloricous All Medicin

Digital Station Phone Facilities

Figure 21. Digital station facilities configuration – 1 of 9.

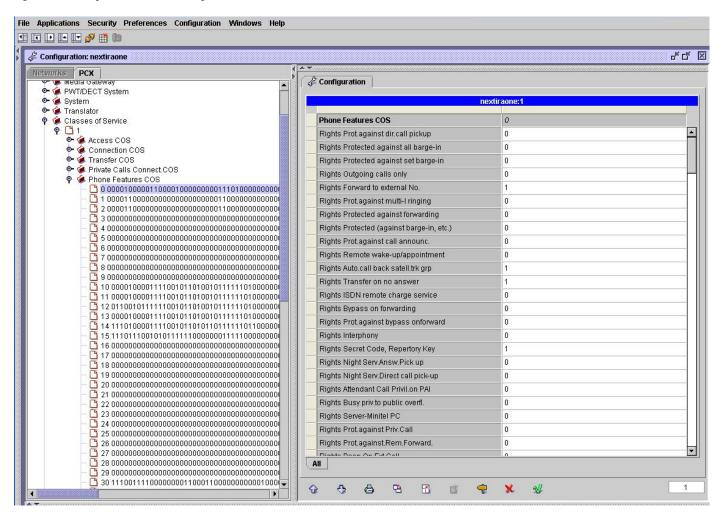


Figure 22. Digital station facilities configuration – 2 of 9.

Configuration: nextiraone		-		۴d
etworks PCX	1Ê	≜ Course the l		<u>anana</u>
🗢 🖗 Iwebra Gateway 👁 🗳 PWT/DECT System		🖉 Configuration		
● 🕼 System	10000	n	extiraone:1	
👁 🍘 Translator	1000			
🗣 🏟 Classes of Service 🛛		Phone Features COS	0	
P 🖸 1		Rights Prot.against.Rem.Forward.	0	
🗣 🍻 Access COS		Rights Beep On Ext.Call	0	
Connection COS Section COS Section COS		Rights O/S private to public overflow	0	
 Fransier COS Private Calls Connect.COS 				_
Phone Features COS		Rights Transfer outgoing - incoming	1	
		Rights Transfer Outgoing-Outgoing	1	
	1000	Rights PCX Calls Follow Ext. forwarding	1	
	and a second	Rights Mask ID.name Only for ext.calls	0	
		Rights Ringing tone In Handset	1	-
	1000			_
	100	Rights No Text Msg reception	0	
		Rights No Callback On Free Set	0	
- 🛅 8 0000000000000000000000000000000000	1000	Rights No Callback On Busy Set	0	
- 🗋 9 0000000000000000000000000000000000		Rights Override Att Control of TG (Resv)	0	_
		Rights No Substitution	0	_
- C1 12 011001011111100101101001011111101000000	1000	Rights Reserved or Att Control	0	
	1000	Rights Lock Key	0	
	2000	Rights Prot.against Guest Private Call	0	
- 🛅 16 00000000000000000000000000000000000	10000	Rights Prot.against VIP Private Call	0	
- 🗋 17 00000000000000000000000000000000000		Rights Prot.against Private Call res1	0	_
				_
		Rights Prot.against Private Call res2	0	
	1000	Rights Prot.against Automatic answer	0	
	1000	Rights Authorized DISA unlocking	0	
	1000	Rights Timed Call Release	0	
- 🛅 24 00000000000000000000000000000000000	1000	Rights Calling name display (CNIP/I-CNAM)	0	
- 💾 25 00000000000000000000000000000000000				_
	10000	Rights Int. calls overflow if caller	0	
		Pinhte Int. calle overflow if called	n	_
		All		

Figure 23. Digital station facilities configuration – 3 of 9.

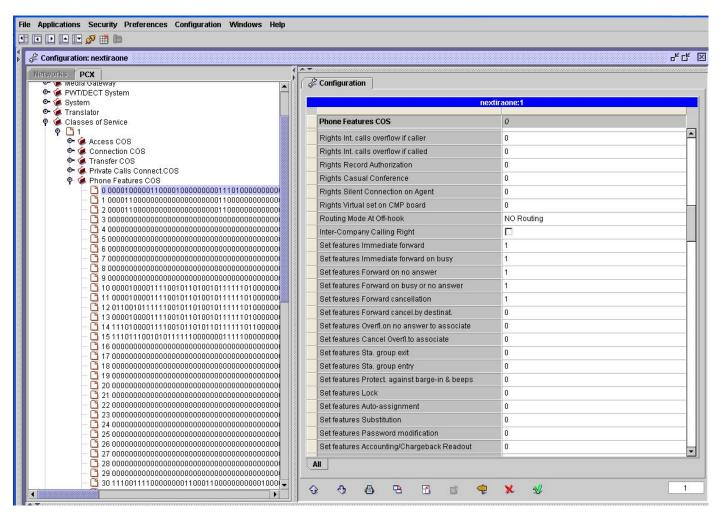


Figure 24. Digital station facilities configuration – 4 of 9.

onfiguration: nextiraone		
	Configuration	
PWT/DECT System		
🖻 🍘 System		nextiraone:1
🏱 🐲 Translator		
Classes of Service	Phone Features COS	0
	Set features Do not disturb	0
• Connection COS	Set features Set Out/In of Service	1
• Gransfer COS		
💁 🍓 Private Calls Connect.COS	Set features Associated Direct. No. modif.	0
💡 🏈 Phone Features COS	Set features Remote forward	0
- 🛄 0 0000100000110000100000000111010000000	Set features Cancel Remote forward	0
	Set features Unused	0
$ \square$ 2 0000110000000000000000000110000000000	Set features Cancel auto. callback on busy	1
	Set features Personal directory Programming	0
- 🛅 6 0000000000000000000000000000000000	Set features Personal Directory Use	0
- 🗋 7 0000000000000000000000000000000000	Set features Language	0
	Set features Adjust Display Visibility	1
	Set features Access and Review Alarms	0
— 🎦 10 0000100001111001011010010111111101000000		
	Set features Camp-on Control	0
	Set features Overfl.busy to assoc.set	0
- 🛄 14 1110100001111001011010110111111110110000	Set features Overf.busy/no answer to assoc.set	t O
- 🛄 15 111011100101011111100000001111100000000	Set features Voice Guide Listening	0
	Set features Suite Do Not Disturb	0
─ ☐ 17 0000000000000000000000000000000000		
	Set features No Ringing	0
	Set features Tandem: Assistant Away	0
	Set features Tandem: Filter activation	0
- 🚨 22 000000000000000000000000000000000	Set features Force Set Type Identification	0
- 🛄 23 00000000000000000000000000000000000	Set features Privileged substitution	0
$ \square$ 25 00000000000000000000000000000000000	Set features Ubiquity Mobile Programming	0
	Set features Ubiquity	0

Figure 25. Digital station facilities configuration – 5 of 9.

tures COS ervices Group call pickup ervices Direct call pickup ervices Direct call pickup ervices Processing group call pi tes Speed call to associated set tes Access Callback list tes Access tes Access tes Wake-up/appointment remin tes Collect test	t 1 1 1 0 0 1 der 0 0		
tures COS envices Group call pickup envices Direct call pickup envices Processing group call pi ces Speed call to associated set ces Access Callback list ces Last Caller Callback ces Paging call answer ces Voice Mail Access ces Wake-up/appointment remin ces Tone test ces Collect telex	0 1 1 1 1 1 1 1 1 1 0 0 0 0 0 0 0 0 0 0 0 0 0 0		
ervices Group call pickup ervices Direct call pickup ervices Processing group call pi ces Speed call to associated sel ces Access Callback list ces Last Caller Callback ces Paging call answer ces Voice Mail Access ces Wake-up/appointment remir ces Tone test ces Collect telex	0 1 1 1 1 1 1 1 1 1 0 0 0 0 0 0 0 0 0 0 0 0 0 0		
ervices Group call pickup ervices Direct call pickup ervices Processing group call pi ces Speed call to associated sel ces Access Callback list ces Last Caller Callback ces Paging call answer ces Voice Mail Access ces Wake-up/appointment remir ces Tone test ces Collect telex	1 1 1 1 1 1 1 1 1 1 1 1 1 1 1 1 1 1 1		
ervices Group call pickup ervices Direct call pickup ervices Processing group call pi ces Speed call to associated sel ces Access Callback list ces Last Caller Callback ces Paging call answer ces Voice Mail Access ces Wake-up/appointment remir ces Tone test ces Collect telex	1 1 1 1 1 1 1 1 1 1 1 1 1 1 1 1 1 1 1		
ervices Direct call pickup ervices Processing group call pi tes Speed call to associated set tes Access Callback list tes Last Caller Callback tes Paging call answer tes Voice Mail Access tes Wake-up/appointment remin tes Tone test tes Collect telex	t 1 1 1 0 0 1 der 0 0		
ervices Processing group call pi tes Speed call to associated set tes Access Callback list tes Last Caller Callback tes Paging call answer tes Voice Mail Access tes Wake-up/appointment remin tes Tone test tes Collect telex	t 1 1 1 0 0 1 der 0 0		
es Speed call to associated set tes Access Callback list tes Last Caller Callback tes Paging call answer tes Voice Mail Access tes Wake-up/appointment remin tes Tone test tes Collect telex	t 1 1 1 0 0 1 der 0 0		
ees Access Callback list tees Last Caller Callback tees Paging call answer tees Voice Mail Access tees Wake-up/appointment remin tees Tone test tees Collect telex	1 1 0 0 1der 0 0		
ees Access Callback list tees Last Caller Callback tees Paging call answer tees Voice Mail Access tees Wake-up/appointment remin tees Tone test tees Collect telex	1 1 0 0 1der 0 0		
ees Last Caller Callback ces Paging call answer ces Voice Mail Access ces Wake-up/appointment remir ces Tone test ces Collect telex	0 nder 0 0		
tes Paging call answer tes Voice Mail Access tes Wake-up/appointment remin tes Tone test tes Collect telex	0 nder 0 0		
ees Voice Mail Access ees Wake-up/appointment remin ees Tone test ees Collect telex	0 nder 0 0		
ces Wake-up/appointment remin ces Tone test ces Collect telex	nder O O		
ces Tone test ces Collect telex	0		
ces Collect telex			
ces Collect telex			
	0		
	0		
ces Collect fax	0		
es Message deposit	0		
es Text deposit	0		
ces Image deposit	0		
	0		
ces Cancel Wake-up	0		
ces Switch off Message LED	0		
es Room status management	0		
ces Mini-bar	0		
	0		
	-		
ces Conversation Recording	U		
	ces Message deposit ces Text deposit ces Image deposit ces ACD Prefixes ces Meet-me Conference ces Cancel Wake-up ces Switch off Message LED ces Room status management ces Mini-bar ces Voice Mail Manager Access ces Conversation Recording	ces Message deposit 0 ces Text deposit 0 ces Image deposit 0 ces ACD Prefixes 0 ces Meet-me Conference 0 ces Cancel Wake-up 0 ces Switch off Message LED 0 ces Mini-bar 0 ces Voice Mail Manager Access 0	ces Message deposit 0 ces Text deposit 0 ces Image deposit 0 ces ACD Prefixes 0 ces Meet-me Conference 0 ces Cancel Wake-up 0 ces Switch off Message LED 0 ces Mini-bar 0 ces Voice Mail Manager Access 0

Figure 26. Digital station facilities configuration – 6 of 9.

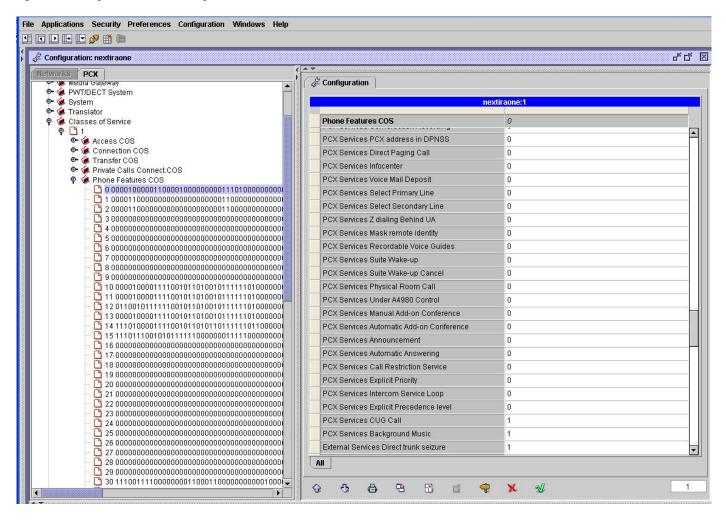


Figure 27. Digital station facilities configuration – 7 of 9.

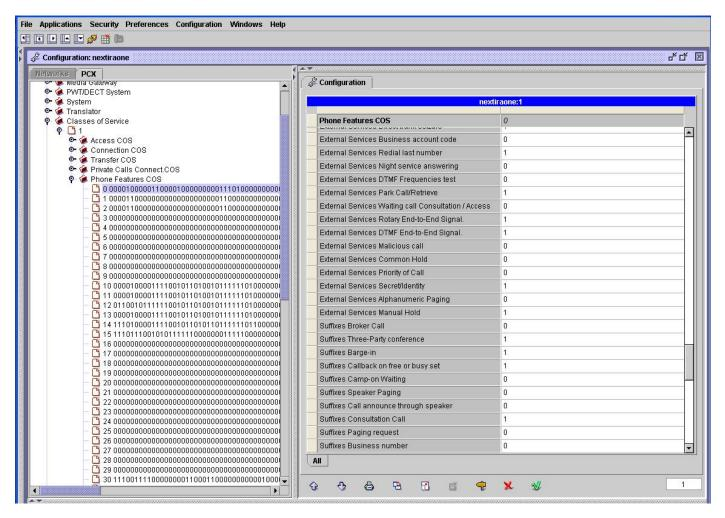


Figure 28. Digital station facilities configuration – 8 of 9.

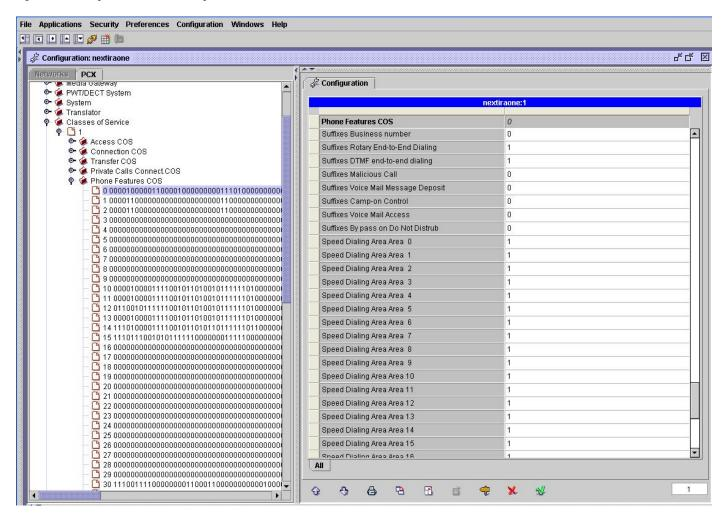


Figure 29. Digital station facilities configuration – 9 of 9.

Configuration: nextiraone	_		de,
letworks PCX			
 weina Galeway WT/DECT System 	Configuration		
 ♥ System 		nextiraone:1	
🗣 🍘 Translator			
🗛 🙆 Classes of Service	Phone Features COS	0	
ଡ଼ <mark>ି</mark> ପ୍ର			
🔍 🖗 Access COS	Speed Dialing Area Area 12	1	
🗣 🏈 Connection COS	Speed Dialing Area Area 13	1	
🗣 🍘 Transfer COS 💁 🍘 Private Calls Connect.COS	Speed Dialing Area Area 14	1	
	Speed Dialing Area Area 15	1	
	Speed Dialing Area Area 16		
- 🛄 2 0000110000000000000000000110000000000	Speed Dialing Area Area 17	1	
- 📙 3 0000000000000000000000000000000000	Speed Dialing Area Area 18	1	
	Speed Dialing Area Area 19	1	
	Speed Dialing Area Area 20	1	
	Speed Dialing Area Area 21		
- 🛅 8 0000000000000000000000000000000000			
— 💾 9 0000000000000000000000000000000000	Speed Dialing Area Area 22	1	
	Speed Dialing Area Area 23	1	
	Speed Dialing Area Area 24	1	
- 📫 12 011001011111100101101001011111101000000	Speed Dialing Area Area 25	1	
	Speed Dialing Area Area 26	4	
- 🗋 16 00000000000000000000000000000000000	Speed Dialing Area Area 27	1	
	Speed Dialing Area Area 28	1	
	Speed Dialing Area Area 29	1	
- 🕒 19 00000000000000000000000000000000000	Speed Dialing Area Area 30	1	
	Speed Dialing Area Area 31	1	
		Diversion 1 Oct Mail	
	Voice Mail Forwarding	Ring Final Set Mail	
	Default Overflow Type	No forward	
	Default Overflow Addressee	Nothing	
	Quality profile for voice over IP	Profile #2	
- 🗋 27 00000000000000000000000000000000000			



Configuring the Local Cisco Unified Communications Manager Express 1 (Cisco 3745)

LOCAL-3745#sho ver Cisco IOS Software, 3700 Software (C3745-IPVOICE-M), Version 12.4(11)T, RELEASE) Technical Support: http://www.cisco.com/techsupport Copyright (c) 1986-2006 by Cisco Systems, Inc. Compiled Sat 18-Nov-06 22:37 by prod_rel_team

ROM: System Bootstrap, Version 12.2(8r)T2, RELEASE SOFTWARE (fc1)

LOCAL-3745 uptime is 10 weeks, 4 days, 5 hours, 53 minutes

System returned to ROM by reload

System image file is "flash:c3745-ipvoice-mz.124-11.T.bin"

Cisco 3745 (R7000) processor (revision 2.0) with 243712K/18432K bytes of memory.

Processor board ID JMX0813L0Z3

R7000 CPU at 350MHz, Implementation 39, Rev 3.3, 256KB L2, 2048KB L3 Cache

2 FastEthernet interfaces

31 Serial interfaces

2 Channelized E1/PRI ports

DRAM configuration is 64 bits wide with parity enabled.

151K bytes of NVRAM.

62720K bytes of ATA System CompactFlash (Read/Write)

Configuration register is 0x0

LOCAL-3745#

LOCAL-3745# LOCAL-3745#wr t Building configuration... Current configuration : 4768 bytes ! version 12.4 service timestamps debug datetime msec service timestamps log datetime msec no service password-encryption ! hostname LOCAL-3745 ! boot-start-marker boot system flash:c3745-ipvoice-mz.124-12.4.PI6a boot-end-marker ! logging buffered 10000000 enable password cisco ! no aaa new-model network-clock-participate slot 3 voice-card 3 dspfarm ! ip cef ! !

no ip dhcp use vrf connected

!

ip dhcp pool ephone3

host 172.20.15.203 255.255.255.0

client-identifier 0100.170e.c858.d4

default-router 172.20.15.1

option 150 ip 172.20.15.196

!

ip dhcp pool ephone4

host 172.20.15.204 255.255.255.0

client-identifier 0100.15f9.c856.1a

default-router 172.20.15.1

option 150 ip 172.20.15.196

!

ip dhcp pool ephone1

host 172.20.15.201 255.255.255.0

client-identifier 0100.15fa.0cb1.dc

default-router 172.20.15.1

option 150 ip 172.20.15.196

!

ip dhcp pool ephone2

host 172.20.15.202 255.255.255.0

client-identifier 0100.15fa.0cb5.d9

default-router 172.20.15.1

option 150 ip 172.20.15.196

!

ip dhcp pool ephone7

host 172.20.15.207 255.255.255.0

client-identifier 0100.15c6.96dd.6b



```
default-router 172.20.15.1
 option 150 ip 172.20.15.196
!
!
no ip domain lookup
ip dhcp-server query lease retries 5
ip dhcp-server 172.20.15.196
multilink bundle-name authenticated
isdn switch-type primary-qsig
!
!
voice call carrier capacity active
!
voice service pots
<supplementary-service qsig call-forward><sup>1</sup>
!
voice service voip
qsig decode
allow-connections h323 to h323
allow-connections h323 to sip
allow-connections sip to h323
allow-connections sip to sip
supplementary-service h450.12
< no supplementary-service h450.2><sup>2</sup>
<no supplementary-service h450.3 > <sup>2</sup>
h323
sip
```

¹ Omitted to force QSIG call forward by join (no reroute).

² Inserted to force IP call forward by join (no reroute).



registrar server expires max 600 min 60 ! ! ! voice register global mode cme source-address 172.20.15.196 port 5060 max-dn 100 max-pool 192 load 7960-7940 P0S3-07-5-00 tftp-path flash: create profile sync 1037810039062866 ! voice register dn 1 number 6001 name Local IP1 < call-forward b2bua busy 6005>³ <call-forward b2bua noan 6005 timeout 7>⁴ huntstop ! voice register dn 2 number 6002 name Local IP2 huntstop ! voice register pool 1 id mac 0015.FA0C.B1DC

³ Inserted for call forward busy from SIP extension.

⁴ Inserted for call forward no reply from SIP extension.

```
type 7960
number 1 dn 1
max registrations 42
dtmf-relay rtp-nte
description Cisco7960
codec g711ulaw
!
voice register pool 2
id mac 0015.FA0C.B5D9
type 7960
number 1 dn 2
max registrations 42
dtmf-relay rtp-nte
description Cisco7960
codec g711ulaw
!
!
controller E1 3/0
pri-group timeslots 1-31
!
controller E1 3/1
!
!
interface FastEthernet0/0
ip address 172.20.15.196 255.255.255.0
duplex auto
speed auto
!
interface FastEthernet0/1
```

no ip address
shutdown
duplex auto
speed auto
!
interface Serial3/0:15
no ip address
encapsulation hdlc
isdn switch-type primary-qsig
isdn overlap-receiving
isdn incoming-voice voice
no cdp enable
!
ip route 0.0.0.0 0.0.0.0 172.20.15.1
!
ip http server
ip http authentication local
ip http path flash:
!
!
!
tftp-server flash:P003-07-5-00.bin
tftp-server flash:P003-07-5-00.sbn
tftp-server flash:P0S3-07-5-00.bin
tftp-server flash:P0S3-07-5-00.sb2
tftp-server flash:P0S3-07-5-00.loads
tftp-server flash:apps41.1-1-3-30.sbn
tftp-server flash:apps70.1-1-3-30.sbn
tftp-server flash:cnu41.3-1-3-30.sbn



tftp-server flash:cnu70.3-1-3-30.sbn

tftp-server flash:cvm41sccp.8-0-3-32.sbn

tftp-server flash:cvm70sccp.8-0-3-32.sbn

tftp-server flash:dsp41.1-1-3-30.sbn

tftp-server flash:dsp70.1-1-3-30.sbn

tftp-server flash:jar41sccp.8-0-3-32.sbn

tftp-server flash:jar70sccp.8-0-3-32.sbn

tftp-server flash:SCCP41.8-0-4SR2S.loads

tftp-server flash:SCCP70.8-0-4SR2S.loads

< tftp-server flash: any load file that is not on the phone and is needed >

< tftp-server slot0: any load file that is not on the phone and is needed>

!

control-plane

- !

!

voice-port 3/0:15

!

```
!
```

dial-peer voice 3023 pots

destination-pattern 3...

incoming called-number

<clid restrict>⁵

< supplementary-service qsig call-forward > ⁶

direct-inward-dial

port 3/0:15

forward-digits all

⁵ Inserted for CLID restrict cases only.

⁶ Omitted to force QSIG call forward by join (no reroute).

!
dial-peer voice 1 voip
preference 1
destination-pattern 6
session target ipv4:172.20.15.159
dtmf-relay h245-alphanumeric
codec g711ulaw
no vad
!
dial-peer voice 4 pots
destination-pattern 4
direct-inward-dial
port 3/0:15
forward-digits all
!
!
sip-ua
retry options 0
!
!
telephony-service
load 7960-7940 P003-07-5-00
load 7961 SCCP41.8-0-4SR2S
load 7970 SCCP70.8-0-4SR2S
max-ephones 25
max-dn 50
ip source-address 172.20.15.196 port 2000
max-conferences 8 gain -6
call-forward pattern .T



```
transfer-system full-consult
transfer-pattern .... <blind><sup>7</sup>
create cnf-files version-stamp Jan 01 2002 00:00:00
!
!
ephone-dn 3 dual-line
number 6003
name Local IP3
< call-forward busy 6005> <sup>8</sup>
<call-forward noan 6005 timeout 7><sup>9</sup>
huntstop channel
!
!
ephone-dn 4 dual-line
number 6004
name Local IP4
huntstop channel
!
!
ephone 3
mac-address 0017.0EC8.58D4
type 7961
keep-conference
button 1:3
!
!
!
```

 ⁷ Inserted to enable blind transfers, as opposed to early attended transfers.
 ⁸ Inserted for call forward busy from SCCP extension.

⁹ Inserted for call forward no reply from SCCP extension.

ephone 4
mac-address 0015.F9C8.561A
type 7970
keep-conference
button 1:4
!
!
!
line con 0
exec-timeout 0 0
line aux 0
line vty 0 4
exec-timeout 0 0
password cisco
login
transport input telnet
!
!
end

LOCAL-3745#



Configuring the Remote Cisco Unified Communications Manager Express (Cisco 2811)

REMOTE-2811#sho ver Cisco IOS Software, 2800 Software (C2800NM-IPVOICE-M), Version 12.4(11)T, RELEA) Technical Support: http://www.cisco.com/techsupport Copyright (c) 1986-2006 by Cisco Systems, Inc. Compiled Sat 18-Nov-06 17:16 by prod_rel_team

ROM: System Bootstrap, Version 12.4(1r) [hqluong 1r], RELEASE SOFTWARE (fc1)

REMOTE-2811 uptime is 13 weeks, 1 hour, 13 minutes

System returned to ROM by reload at 23:23:17 UTC Fri Jan 5 2007

System image file is "flash:c2800nm-ipvoice-mz.124-11.T.bin"

Cisco 2811 (revision 53.51) with 251904K/10240K bytes of memory.

Processor board ID FHK0946F0MZ

2 FastEthernet interfaces

24 Serial interfaces

1 Channelized T1/PRI port

2 Voice FXS interfaces

DRAM configuration is 64 bits wide with parity enabled.

239K bytes of non-volatile configuration memory.

62592K bytes of ATA CompactFlash (Read/Write)

Configuration register is 0x2



REMOTE-2811#

Building configuration...

Current configuration : 3046 bytes ! version 12.4 service timestamps debug datetime msec service timestamps log datetime msec no service password-encryption ! hostname REMOTE-2811 ! boot-start-marker boot system flash:c2800nm-ipvoice-mz.124-11.T.bin boot-end-marker ! logging buffered 10000000 no logging console enable password cisco ! no aaa new-model network-clock-participate wic 0 ! ! ip cef no ip dhcp use vrf connected ! ip dhcp pool ephone5 host 172.20.15.205 255.255.255.0



```
client-identifier 0100.15fa.0cb7.46
 default-router 172.20.15.1
 option 150 ip 172.20.15.159
!
ip dhcp pool ephone6
 host 172.20.15.206 255.255.255.0
 client-identifier 0100.15fa.63bf.84
 default-router 172.20.15.1
 option 150 ip 172.20.15.159
!
!
no ip domain lookup
ip dhcp-server query lease retries 5
ip dhcp-server 172.20.15.159
multilink bundle-name authenticated
!
isdn switch-type primary-qsig
!
voice-card 0
no dspfarm
!
!
!
voice service voip
qsig decode
allow-connections h323 to h323
allow-connections h323 to sip
allow-connections sip to h323
allow-connections sip to sip
```



supplementary-service h450.12

< no supplementary-service h450.2 inserted here to force call by join $>^{10}$ <no supplementary-service h450.3 inserted here to force call by join> 10 h323 sip ! ! controller T1 0/0/0 framing esf linecode b8zs pri-group timeslots 1-24 ! ! interface FastEthernet0/0 ip address 172.20.15.159 255.255.255.0 duplex auto speed auto ! interface FastEthernet0/1 no ip address shutdown duplex auto speed auto ! interface Serial0/0/0:23 no ip address encapsulation hdlc isdn switch-type primary-qsig

 $[\]overline{}^{10}$ Inserted to force IP call forward by join (no reroute).

isdn timer T310 120000
isdn overlap-receiving
isdn protocol-emulate network
isdn incoming-voice voice
no cdp enable
!
ip route 0.0.0.0 0.0.0.0 172.20.15.1
!
!
ip http server
!
!
tftp-server flash:P0030702T023.bin
tftp-server flash:P0030702T023.loads
tftp-server flash:P0030702T023.sb2
tftp-server flash:P0030702T023.sbn
< tftp-server flash: any load file that is not on the phone and is needed >
< tftp-server slot0: any load file that is not on the phone and is needed>
!

control-plane

```
!
```

!

voice-port 0/0/0:23

!

voice-port 0/1/0

!

voice-port 0/1/1

!

```
!
!
dial-peer voice 2 voip
destination-pattern 3...
session target ipv4:172.20.15.196
dtmf-relay h245-alphanumeric
codec g711ulaw
!
dial-peer voice 6 voip
destination-pattern 6...
session target ipv4:172.20.15.196
dtmf-relay h245-alphanumeric
codec g711ulaw
!
dial-peer voice 4 voip
destination-pattern 4...
session target ipv4:172.20.15.196
dtmf-relay h245-alphanumeric
codec g711ulaw
!
!
sip-ua
retry options 0
!
!
telephony-service
load 7960-7940 P0030702T023
max-ephones 25
max-dn 50
```

սիսիս **CISCO**

```
ip source-address 172.20.15.159 port 2000
max-conferences 8 gain -6
call-forward pattern .T
transfer-system full-consult
transfer-pattern .... < blind><sup>11</sup>
create cnf-files version-stamp Jan 01 2002 00:00:00
!
!
ephone-dn 5 dual-line
number 6005
name Remote IP5
<call-forward busy 3004><sup>12</sup>
< call-forward noan 3004 timeout 7><sup>13</sup>
!
!
ephone-dn 6 dual-line
number 6006
name Remote IP6
!
!
ephone 5
mac-address 0015.FA0C.B746
type 7960
keep-conference
button 1:5
!
!
```

 ¹¹ Inserted to enable blind transfers, as opposed to early attended transfers.
 ¹² Inserted for call forward busy from SCCP extension.
 ¹³ Inserted for call forward no reply from SCCP extension.

!
ephone 6
mac-address 0015.FA63.BF84
type 7960
keep-conference
button 1:6
!
!
!
line con 0
line aux 0
line vty 0 4
password cisco
login
!
scheduler allocate 20000 1000
!
end

REMOTE-2811#



Acronyms

Acronym	Definitions
CFB	Call Forward when Busy
CFNR	Call Forward when No Reply
CFU	Call Forward Unconditional
СО	Central Office
FXO	Foreign Exchange – Office
FXS	Foreign Exchange – Station
IOS	Internetworking Operating System
MWI	Message Waiting Indication
PBX	Private Branch Exchange
PRI	Primary Rate ISDN



Important Information

THE SPECIFICATIONS AND INFORMATION REGARDING THE PRODUCTS IN THIS MANUAL ARE SUBJECT TO CHANGE WITHOUT NOTICE. ALL STATEMENTS, INFORMATION, AND RECOMMENDATIONS IN THIS MANUAL ARE BELIEVED TO BE ACCURATE BUT ARE PRESENTED WITHOUT WARRANTY OF ANY KIND, EXPRESS OR IMPLIED. USERS MUST TAKE FULL RESPONSIBILITY FOR THEIR APPLICATION OF ANY PRODUCTS.

IN NO EVENT SHALL CISCO OR ITS SUPPLIERS BE LIABLE FOR ANY INDIRECT, SPECIAL, CONSEQUENTIAL, OR INCIDENTAL DAMAGES, INCLUDING, WITHOUT LIMITATION, LOST PROFITS OR LOSS OR DAMAGE TO DATA ARISING OUT OF THE USE OR INABILITY TO USE THIS MANUAL, EVEN IF CISCO OR ITS SUPPLIERS HAVE BEEN ADVISED OF THE POSSIBILITY OF SUCH DAMAGES.



Corporate Headquarters

Cisco Systems, Inc. 170 West Tasman Drive San Jose, CA 95134-1706 USA www.cisco.com Tel: 408 526-4000 800 553-NETS (6387) Fax: 408 526-4100 Cisco Systems International BV Haarlerbergpark Haarlerbergweg 13-19 1101 CH Amsterdam The Netherlands www-europe.cisco.com Tel: 31 0 20 357 1000 Fax: 31 0 20 357 1100

European

Headquarters

Cisco Systems, Inc. 170 West Tasman Drive San Jose, CA 95134-1706 USA www.cisco.com Tel: 408 526-7660 Fax: 408 527-0883

Americas

Headquarters

Asia Pacific Headquarters

Cisco Systems, Inc. Capital Tower 168 Robinson Road #22-01 to #29-01 Singapore 068912 www.cisco.com Tel: +65 317 7777 Fax: +65 317 7799

Cisco Systems has more than 200 offices in the following countries and regions. Addresses, phone numbers, and fax numbers are listed on the Cisco Web site at www.cisco.com/go/offices.

Argentina • Australia • Austria • Belgium • Brazil • Bulgaria • Canada • Chile • China PRC • Colombia • Costa Rica • Croatia • Czech Republic • Denmark • Dubai, UAE • Finland • France • Germany • Greece • Hong Kong SAR • Hungary • India • Indonesia • Ireland • Israel • Italy • Japan • Korea • Luxembourg • Malaysia • Mexico • The Netherlands • New Zealand • Norway • Peru • Philippines • Poland • Portugal • Puerto Rico • Romania • Russia • Saudi Arabia • Scotland • Singapore • Slovakia • Slovenia • South Africa • Spain • Sweden • Switzerland • Taiwan • Thailand • Turkey Ukraine • United Kingdom • United States • Venezuela • Vietnam • Zimbabwe

© 2007 Cisco Systems, Inc. All rights reserved.

CCVP, the Cisco logo, and Welcome to the Human Network are trademarks of Cisco Systems, Inc.; Changing the Way We Work, Live, Play, and Learn is a service mark of Cisco Systems, Inc.; and Access Registrar, Aironet, Catalyst, CCDA, CCDP, CCIE, CCIP, CCNA, CCNP, CCSP, Cisco, the Cisco Certified Internetwork Expert logo, Cisco IOS, Cisco Press, Cisco Systems, Cisco Systems Capital, the Cisco Systems logo, Cisco Unity, Enterprise/Solver, EtherChannel, EtherFast, EtherSwitch, Fast Step, Follow Me Browsing, FormShare, GigaDrive, HomeLink, Internet Quotient, IOS, iPhone, IP/TV, iQ Expertise, the iQ logo, iQ Net Readiness Scorecard, iQuick Study, LightStream, Linksys, MeetingPlace, MGX, Networkers, Networking Academy, Network Registrar, PIX, ProConnect, ScriptShare, SMARTnet, StackWise, The Fastest Way to Increase Your Internet Quotient, and TransPath are registered trademarks of Cisco Systems, Inc. and/or its affiliates in the United States and certain other countries.

All other trademarks mentioned in this document or Website are the property of their respective owners. The use of the word partner does not imply a partnership relationship between Cisco and any other company. (0711R)

Printed in the USA